

## Nativity Colouring Mobile


Print and colour the mobile. Cut along the dotted lines.

Punch a hole in each of the small pictures and seven holes along the bottom of the stable.

Use yarn or string to tie the small pictures apart from the star to the stable. Punch a hole at the top of the stable and tie to the star. Punch a hole at the top of the star and tie through some string to hang.







Copyright © www.ActivityVillage.co.uk - Keeping Kids Busy